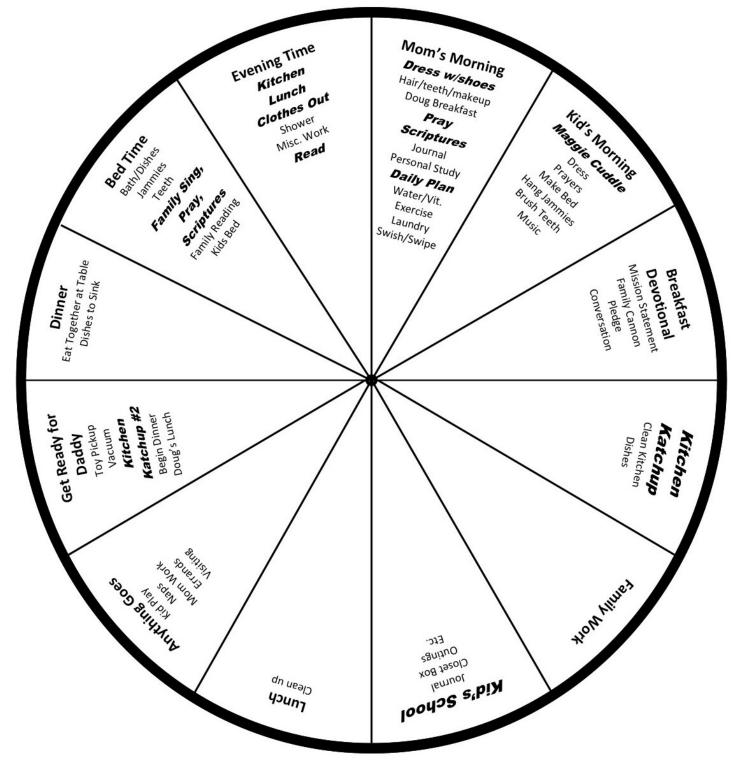


Family Chunk Clock Example

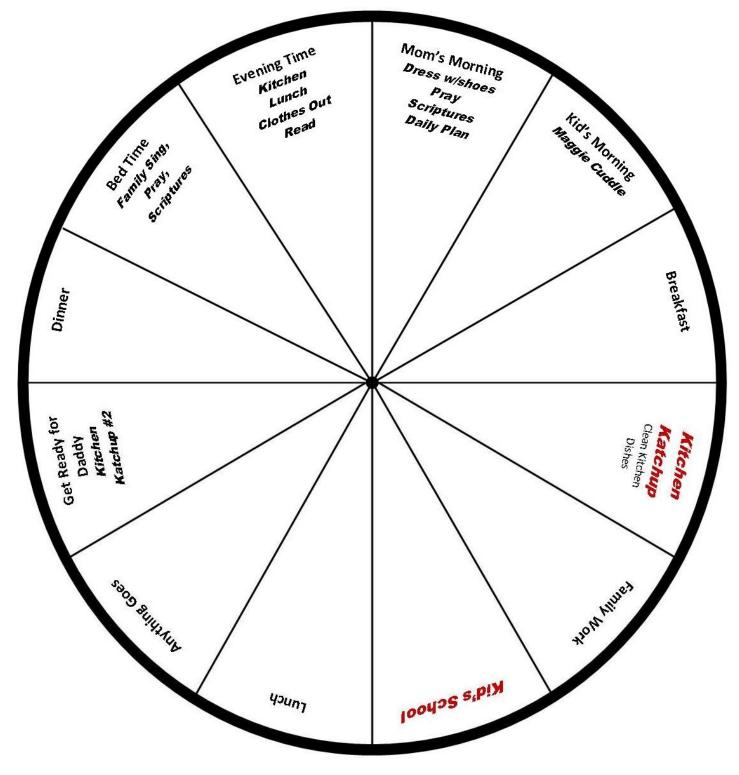


Family Connection Mentoring

maryannjohnsoncoach.com



Family Chunk Clock Example with the Most Important Items in Red



Family Connection Mentoring

maryannjohnsoncoach.com



Routine/Schedule Example

Current Routine

5:30 Dad up

6:30

7:00 Mom up

Dad to work

- Get daughter ready for school
- 8:15 Leave for school
- 9:30 Typical breakfast Chores sometimes School/Lunch Usually 3x's week it's lunch before school Go somewhere—errands, send kids to play and Do personal study/piano, or fix up project, school (2 x)
- 3:15 Daughter home from school Clean up and get ready for dinner (if crossed out ½ to do list then feel good, if commitments in evening then little more stressed)
- 5:00 Dad home Get dinner on, talk
- 5:30-6 Eat dinner If not going anywhere relax, talk, work on some thing, read story
- 7:30 Bedtime routine starts unless go out 1-3x's week
 If out read scriptures in car and pray so can get to bed.
 Nurse baby, clean dishes, visit, do planning, do piano practice (not really consistent
- 10:30 Bed

Kids up Daily dos Breakfast Daily chores School Reading, mom share Lunch Free time/mom study/group activity Clean up Start dinner Eat dinner 5:30 Clean up dinner Family time/reading/church/fhe/date Bed by 8 start 7:30 Couple meeting Personal study Bed by 10

Feel like too many things not getting done (to do list/ daily things like brush teeth) Need to get scriptures done Not getting self together in morning Things not happening that should on daily/weekly basis (laundry, floor mopped, garbage out, beds not made, sheets not changed, not personally presentable) Children need routine (get fully dressed, say prayer, brush teeth, make bed, pick up your stuff) Unfinished projects around house

Ideals

Need more connection with husband in evening

Family Connection Mentoring



Assignment Outline

1. Create a T graph. Label the left side "Current Schedule." Label the right side "Ideals." List your current schedule on the left side of the graph. Be as detailed as possible.

2. On the right side of the T graph list your ideal schedule, including the feelings and cultural elements you'd like to be part of your family.

3. Look at your current schedule and identify areas that are not positive for your family, or you would like to change. Circle these.

4. Identify chunks of tasks, using both sides of your T graph, that naturally go together. Create an outlined list.


5. Go through your outlined Chunk List and highlight the most important Chunks and tasks within chunks.

6. Consider any engaging names you can use in your Chunk List.

7. Put your Family Chunk Clock on paper and get it up.



Examples of Family Chunk Clocks from Real Families



Family Connection Mentoring

maryannjohnsoncoach.com